PRO5 WR SMART

Smart Volumetric LED Wraparound











Applications: Commercial, residential, educational facilities, industrial and warehouse, amenity areas, hospitals

PERFORMANCE SUMMARY

The PRO5 WR Smart Volumetric Wrap series is designed for surface or suspended mount applications that require contemporary aesthetics and high performance of volumetric lighting. Ideal for classrooms, campuses, offices, workrooms, retail and other commercial applications, this series provides tremendous design flexibility

BST control is perfect in classrooms and educational settings as it allows lighting to be automatically adjusted for optimal levels in student tasks such as reading or test taking.

Features

- Reformative optics deliver comfortable low brightness distribution for a wider, smoother and more uniform light output
- Simple plug and play installation by utilizing BST lighting control
- Equipped with integral motion and daylight sensor interface
- High-performance driver features over-voltage, under-voltage, short-circuit and over temperature protection while assuring flicker free operation
- Series linkable continous connection capability
- High count LED technology up to 135m/W
- Curved smooth polycarbonate frosted cover lens for comfortable lighting and excellent uniformity
- Durable cold-rolled steel construction finished in powder-coat white
- Surface or suspended mounting options

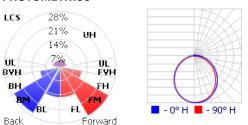
Specification

Volts: AC100-277V Beam Angle: 120° Dimming: 0-10V Average Rated Life: 50,000hrs Ambient temp: -4°F to 122°F PF: > 0.9 THD: <10%

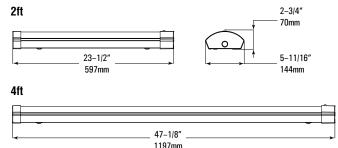
CRI: RA80



PHOTOMETRICS



DIMENSIONS



PRODUCT CODE

Example PR05 WR Smart cat. 4L.40.L.5.WS.SS.0

Model No	Length	Wattage (W)	Connectors	CCT (°K)	Wall Switches ³	Mounting	Options ¹
PR05 WR Smart	2L - 2'	20 - 20W/2,700 lms	0 - None L - Linkable Serial	4 - 4000 5 - 5000	SRS - Solar	S - Surface SS - Suspended	EM - 8W Remote
	4L - 4'	4L - 4' 20 - 20W/2,700 lms 26 - 26W/3,510 lms			Wallswitch WS - Smart BT Wallswitch		Emergency Backup BST ² - Bluetooth Smart Sensor
		40 - 40W/5,400 lms			0 - None		0 - None

NOTES

¹EM and BST can be selected together

²BST includes smart sensor function that can be programmed with smart phone app or wall switches (at least one per job location)

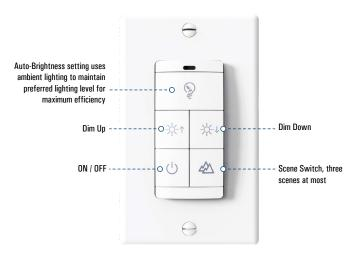
3Denotes 'n' quantity required



PRO5 WR SMART

Smart Volumetric LED Wraparound

WIRELESS LIGHTING CONTROL SYSTEM Bluetooth Switch



Smart Sensor



Features

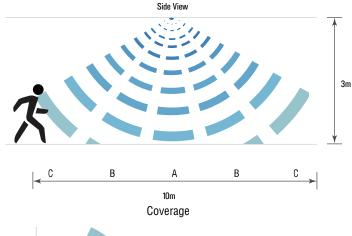
- Occupancy sensor and daylight harvesting sensor
- Embedded Bluetooth communication module
- Supports 1-channel and 2-channel dimming
- Low profile and can be inserted into any luminaries
- Operated by Light Remote LED APP
- Can match with various antennas in different luminaries.
- Working temperature: -30~80°C (-22~176°F)

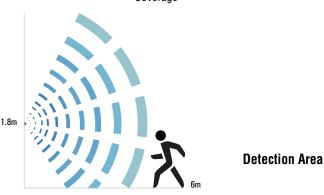


App Control

- Instant scenes
- Auto brightness
- Auto calibration
- High end trim
- Group control
- Dimming
- Bypass mode

Detection Area





Wall Switches



SRSSolar Remote
Switch



WS Smart Wireless Wallswitch

LINKAGE



Plugin system with direct linkage capability including crossover harness switches hot circuit serving next fixture in row. Reduces fixture types on job for alternating circuit applications

Easy one-step installation, saves up to 30% on labor costs. Expanded switching flexibility saves energy.

Input Wattage (W)	Max Qty		
20	15		
26	12		
40	7		

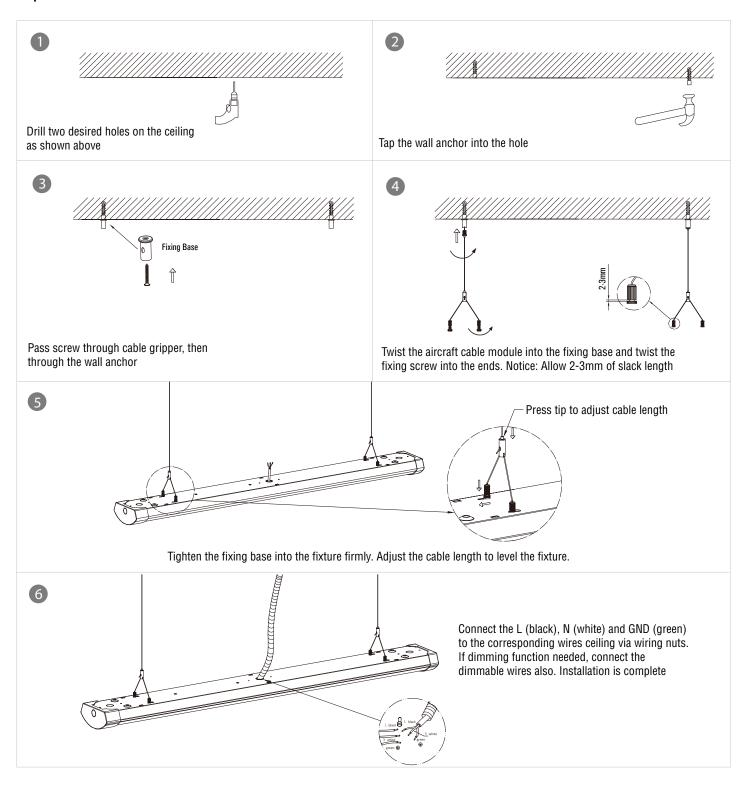


PR05 WR SMART

Smart Volumetric LED Wraparound

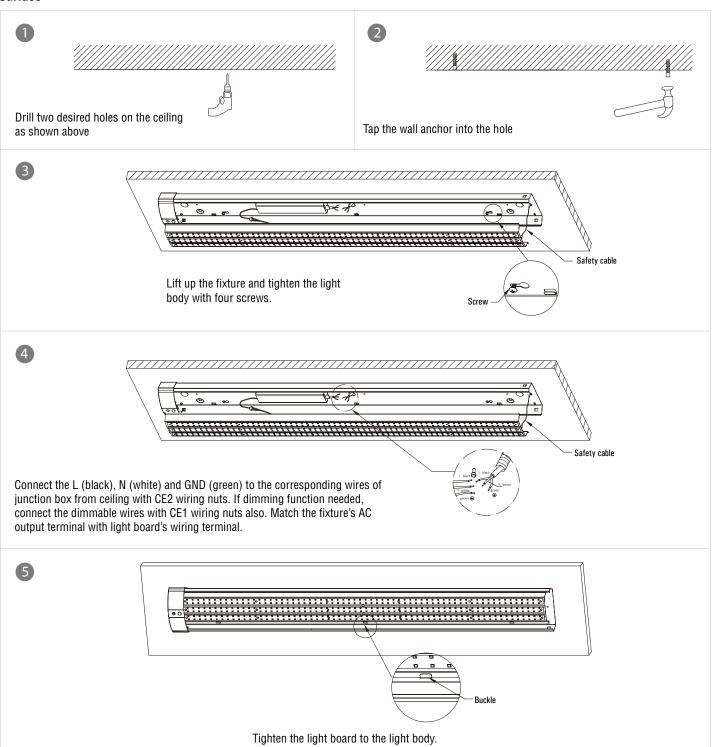
INSTALLATION

Suspended



Smart Volumetric LED Wraparound

Surface



PR05 WR SMART

Smart Volumetric LED Wraparound

Surface

